

Daily Derivatives & Market Report

CONTENTS

Page No.	Particulars
2	Market Summary
3	Nifty Futures – Derivatives Snap
4	Bank Nifty Futures – Derivatives Snap
5	Activity in Nifty Options
6	What do Nifty Technical suggest
7	Derivative Analysis
8	Disclaimer

Index Trend Analysis

Pivot(Daily)	Close	S2	S1	Pivot	R1	R2	Daily	Weekly	Monthly
Nifty	10284	10223	10253	10298	10329	10374	Buy	Buy	Buy
Sensex	33343	33139	33241	33381	33483	33623	Buy	Buy	Buy
Nifty Futures	10309	10244	10277	10325	10357	10405	Buy	Buy	Buy
Bank Nifty	25728	25532	25630	25778	25876	26023	Buy	Buy	Buy
CNX IT	11150	11011	11081	11196	11266	11381	Sell	Buy	Buy



Market Summary

Domestic Indices	Close	Points	% Chg
SENSEX	33342.8	235.9	0.71
NIFTY	10283.6	68.85	0.67
MIDCAP	16673.3	169.3	1.03
SMLCAP	17605.1	142.3	0.81
BSEFMC	6064.9	-67.55	-1.10
AUTO	25069.7	193.8	0.78
POWER	2271.8	16.72	0.74
REALTY	2362.0	84.31	3.70
BSE IT	10732.3	-150.3	-1.38
BANKEX	29241.8	339.5	1.17
OILGAS	15714.8	52.81	0.34
METAL	14248.5	251.5	1.80

Currency Futures	Close	Pre. Pts	% Chg
28-Nov-17 EUR-INR	76.83	76.95	-0.11
28-Nov-17 USD-INR	65.07	65.40	-0.46
28-Nov-17 GBP-INR	85.86	86.28	-0.45
28-Nov-17 JPY-INR	57.81	57.79	0.11

Advance/ Decline	Adv	Dec	Un Ch.
NSE	1106	628	91
BSE	1609	1134	185

FII/DII Capital Mkt*	Buy	Sell	Net
FII	6716	5439	1277
DII	4378	2911	1467

*NOTE: - FII AND DII data figure is provisional

Market Commentary

Extending their previous session's rally, Indian equity benchmarks ended the Friday's trade with a gain of over half a percent, with Sensex and Nifty recapturing their crucial 33,300 and 10,250 levels respectively. Sentiments remained buoyant throughout the session, despite some profit booking in last leg of trade, as Moody's Investor Service raised India's government bond rating, citing continued progress in the nation's economic and institutional reforms. The rating agency upgraded India's bond rating to 'stable' (Baa2) from 'positive' (Baa3) and said reforms being pushed through by the government will help stabilize debt. The agency has also upgraded India's local currency senior unsecured rating to Baa2 from Baa3 and its short-term local currency rating to P-2 from P-3. Traders also took some encouragement with RBI Governor C Rangarajan's statement who said the inflation, which rose to 3.58% in October, may ease by December and end up below 4% by the end of the current fiscal.

On the global front, the European markets were trading in red with investors eyeing an upcoming speech by European Central Bank President Mario Draghi due later in the day. Asian markets ended mostly in green, building up on their last session's rally, as risk appetite returned amid rising odds of US corporate tax cuts and encouraging earnings.

Market Turnover & FII Derivative Data

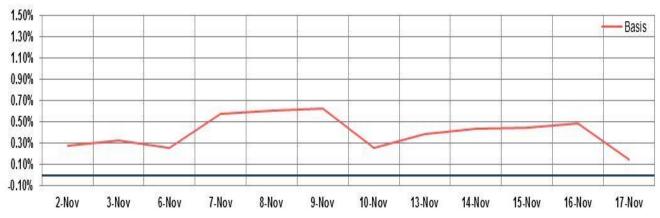
Market TO	Current	Previous	Net%	
BSE CASH	4676	3894	20	
NSE CASH	36807	28952	27	
NSE FO	533783	1026308	(48)	

FII Derivatives	Buy	Sell	Net
Ind. Futures	2667	2150	518
Ind. Options	55334	54140	1193
Stk. Futures	9029	9833	(805)
Stk. Options	8543	8446	97



Nifty Futures

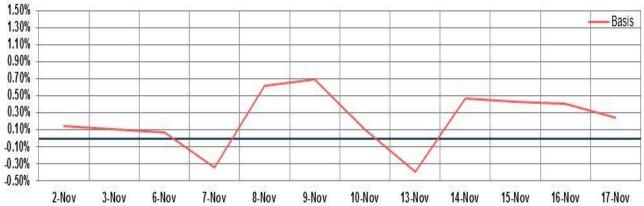






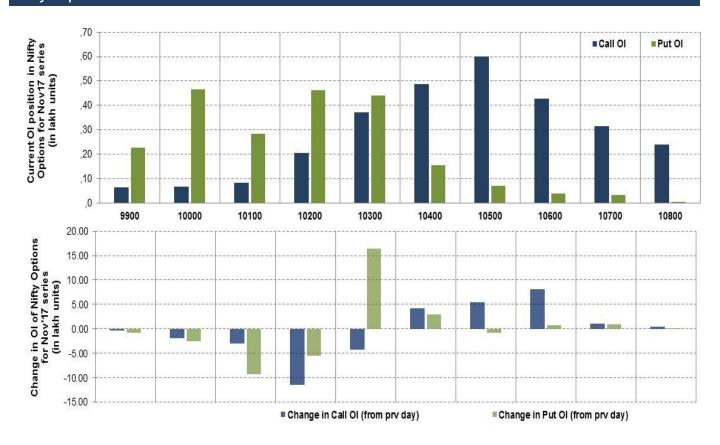
Bank Nifty Futures







Nifty Options



Note – Change in OI of Nifty Options refers to change from previous trading day Source-NSE, SIHL Derivatives Research (Institutional Equities)

- → Among Nifty calls 10,500 SP from the Nov month expiry was the most active call with an addition of 0.55 million in open interest.
- → Among Nifty puts, 10,200 SP from the Nov month expiry was the most active put with a reduction of 0.25 million open interests.
- → The maximum OI outstanding for Calls was at 10,500 SP (5.99mn) and that for Puts was at 10,200 SP (4.66).



Nifty Technical & Indices Levels



Nifty Cash prices have settled at 10283.6 down by 0.67% from its previous close. On the upper side it has resistance of 10350 and 10400 levels, while lower side it has support of 10200 and 10150 levels. Intraday traders should be cautious ands take position accordingly.



Fresh Longs ↑ Open Interest ↑ Pr					
Script	Prev. OI	Cur. OI	% Chg. OI	LTP	Price % Chg
JUSTDIAL	2,653,200	3,415,200	28.72	556.55	5.54
HDIL	31,128,000	38,640,000	24.13	63.50	5.31
TATAPOWER	33,741,000	39,591,000	17.34	90.20	5.99
BALKRISIND	361,600	420,000	16.15	2094.00	0.82
Short-Covering ↓ Open Interest	Price				
Script	Prev. OI	Cur. OI	% Chg. OI	LTP	Price % Chg
GODREJIND	4,276,500	4,206,000	-1.65	554.25	2.05
CANFINHOME	4,600,000	4,507,500	-2.01	479.00	5.48
DCBBANK	6,075,000	5,881,500	-3.19	179.45	2.57
VEDL	43,391,250	41,732,250	-3.82	307.00	1.34
Fresh Shorts ↑ Open Interest ↓ P	rice				
Script	Prev. OI	Cur. OI	% Chg. OI	LTP	Price % Chg
MGL	1,153,800	1,382,400	19.81	1081.95	-1.02
BEL	20,057,400	22,027,500	9.82	178.85	-0.61
HEXAWARE	2,499,000	2,727,000	9.12	333.00	-1.23
BOSCHLTD	112,575	121,525	7.95	19055.00	-1.58
Long Unwinding ◆ Open Interest	→ Price				
Script	Prev. OI	Cur. OI	% Chg. OI	LTP	Price % Chg
INDIANB	4,334,000	4,222,000	-2.58	413.60	-0.28
SUNTV	5,509,000	5,344,000	-3.00	843.00	-0.40
REPCOHOME	1,036,000	996,800	-3.78	622.70	-0.34
CHOLAFIN	567,500	546,000	-3.79	1271.85	-2.58



Disclaimer:

The Information provided by SMS or in newsletter or in any document has been prepared by Shah Investor's Home Ltd (SIHL). The Information provided by SMS or in newsletter does not constitute an offer or solicitation for the purchase or sale of any financial instrument or as an official confirmation of any transaction. The information contained herein is from publicly available data or other sources believed to be reliable, but we do not represent that it is accurate or complete and it should not be relied on as such. SIHL or any of its affiliates/ group companies shall not be in any way responsible for any loss or damage that may arise to any person from any inadvertent error in the information contained in this report or SMS. This Information provided by SMS, reports or in newsletter is provided for assistance only and is not intended to be and must not alone be taken as the basis for an investment decision. The user assumes the entire risk of any use made of this information. Each recipient of this Information provided by SMS, report or in newsletter should make such investigation as it deems necessary to arrive at an independent evaluation of an investment in the securities of companies referred to in this information provided by SMS, report or in newsletter (including the merits and risks involved), and should consult his own advisors to determine the merits and risks of such investment. The investment discussed or views expressed may not be suitable for all investors. This information is strictly confidential and is being furnished to you solely for your information.

The information should not be reproduced or redistributed or passed on directly or indirectly in any form to any other person or published, copied, in whole or in part, for any purpose. The information provided by report or SMS is not directed or intended for distribution to, or use by, any person or entity who is a citizen or resident of or located in any locality, state, country or other jurisdiction, where such distribution, publication, availability or use would be contrary to law, regulation or which would subject SIHL and affiliates/ group companies to any registration or licensing requirements within such jurisdiction. The distribution of this Information provided by SMS or in newsletter in certain jurisdictions may be restricted by law, and persons in whose possession this Information provided by SMS or in newsletter comes, should inform themselves about and observe, any such restrictions. The information given or Information provided by SMS, report or in newsletter is as of the date of the issue date of report or the date on which SMS provided and there can be no assurance that future results or events will be consistent with this information. This information is subject to change without any prior notice. SIHL reserves the right to make modifications and alterations to this statement as may be required from time to time. However, SIHL is under no obligation to update or keep the information current.

Nevertheless, SIHL is committed to providing independent and transparent recommendation to its client and would be happy to provide any information in response to specific client queries. Neither SIHL nor any of its affiliates, group companies, directors, employees, agents or representatives shall be liable for any damages whether direct, indirect, special or consequential including lost revenue or lost profits that may arise from or in connection with the use of the information. Past performance is not necessarily a guide to future performance. The disclosures of interest statements incorporated in the Information provided by SMS, report or in newsletter are provided solely to enhance the transparency and should not be treated as endorsement of the views expressed in the report. The analyst for this report certifies that all of the views expressed in this report accurately reflect his or her personal views about the subject company or companies and its or their securities, and no part of his or her compensation was, is or will be, directly or indirectly related to specific recommendations or views expressed in this report.

About Us:

Shah Investor's Home Ltd (SIHL) is an ISO 9001:2008 Certified financial Services Company established in 1994 at Ahmadabad, Gujarat. Customer satisfaction is guaranteed through our diversified product portfolio, professional management and customer first attitude. SIHL was the first broking house in Gujarat with membership in National Securities Depository Ltd (NSDL) and was the first broking name providing services in NSE F&O in Ahmedabad. Today, SIHL ranks among the top most players in Gujarat in retail stock broking area with 45 branches, 350 franchisee across India and providing service to more than 1,25,000 clients.